

SPECIFICATION OF PDSM2000-CN SEPARATOR





Overall dimensions

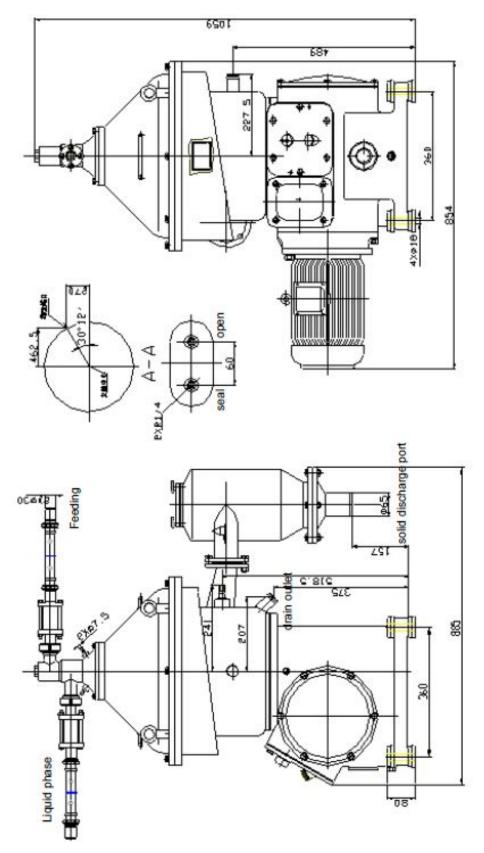
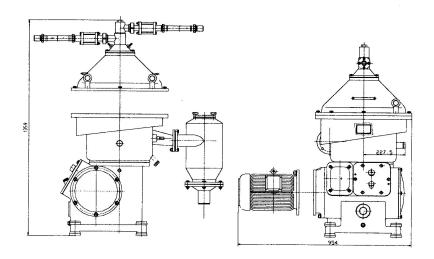
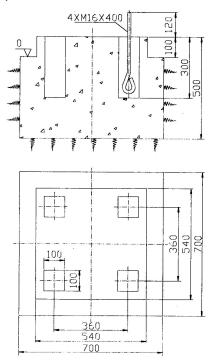


Figure of Epitaxial Size of Maintenance Space



The above projected epitaxial size is the maintenance size for drum, vertical shaft parts and motor-side maintenance spaces, respectively.



Installation notice

- 1. For maintenance and repair, please leave enough space around the separator when install it.
 - 2. The installation base should be firm and level.
 - 3. All the pipes connecting with the separator should be flexible pipe.
 - 4. The operation water of the separator must be soft water, the pressure of which is between 0.025 and 0.03Mpa.

Main technical parameters

Discharging type	Full-automatic discharge	
Rated capacity	L/h	2000
Motor power	Kw	4KW
Heavy liquid outlet pressure	МРа	≥0.1
Speed	rpm	7200
Starting time	min	≤ 5
Unit weight	kg	409
Starting mode	Friction start	